STUDENT ABC ID CREATION PROCESS

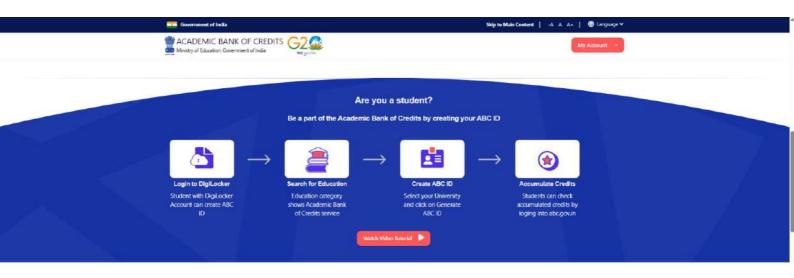
The ABC IDs can be created by the students through the following steps:

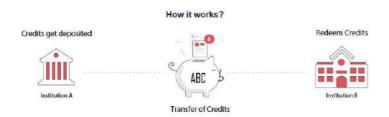
Option A (via DigiLocker)

- (1) Sign up and login to Digilocker by visiting https://www.digilocker.gov.in/ (can be done using Mobile or Aadhaar)
- (ii) Go to Search Documents
- (iii) Search for the "ABC" to get the Academic Bank of Credits widget(Or)Scroll Down to "Education & Learning" >> "Academic Bank of Credits"
- (iv) Click on the widget to get the Name, Gender and DOB.
- (v) Select the Institution type and the name of the institution to generate ABC ID. Select 'New Admission', if Registration Number is not allotted else enter the Regn. /Roll No.
- (vi) Students will get an ABC ID once they submit.

Option B (via ABC portal)

- (i) Visit ABC website -> https://www.abc.gov.in/
- (ii) Click on my account->Student
- (iii) For New users- Click on "Sign up for MeriPehchaan"
- (iv) Enter your Mobile number, you will get OTP on the registered mobile Number
- (v) Fill in all necessary details and click on verify
- (vi) Students will get an ABC ID. Get these details for college records.







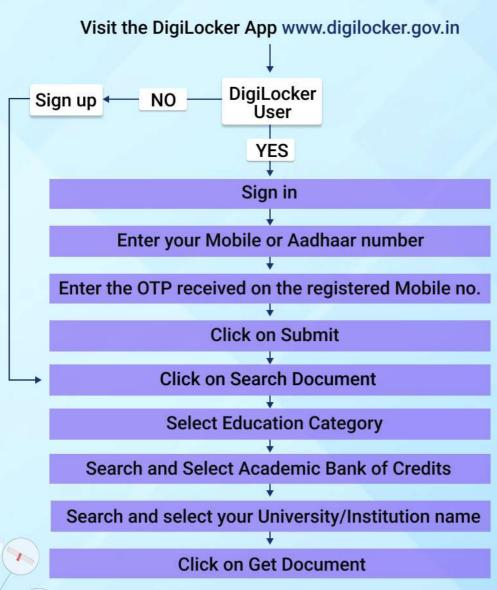




ACADEMIC BANK OF CREDITS

Enabling students mobility across higher education. Now students can accumulate and redeem earned credits from inter and multi disciplinary courses

Steps to Register on Academic Bank of Credits













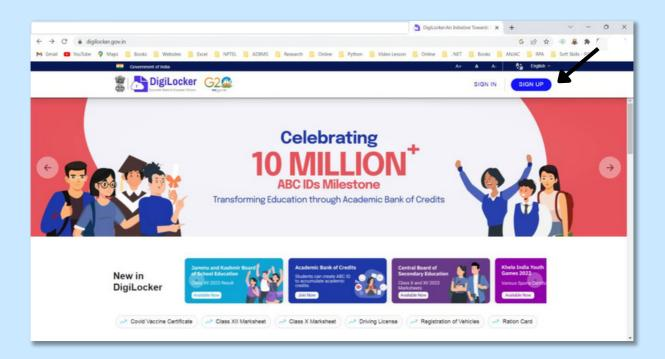
UNIVERSITY

(ACCREDITED WITH 'A+' GRADE BY NAAC) DIRECTORATE OF DISTANCE EDUCATION

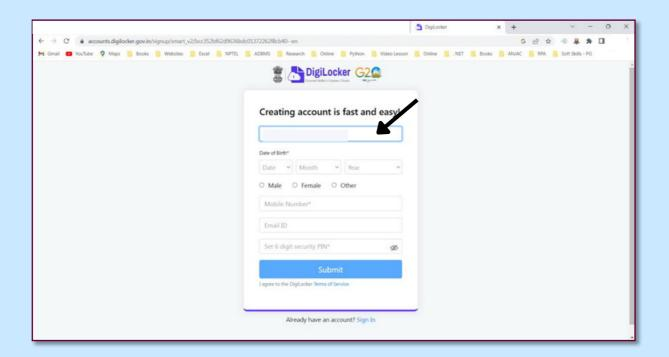
Annamalai University - 608 002

DIGILOCKER SIGNUP AND ABC ID CREATION STEPS

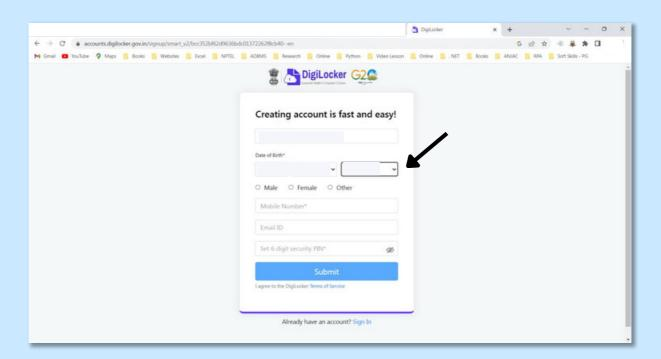
- 1. In any Browser type https://www.digilocker.gov.in/
- 2. Click SIGN UP



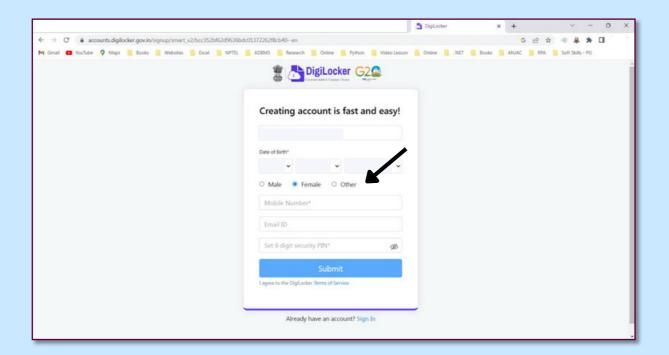
3. ENTER YOUR FULL NAME



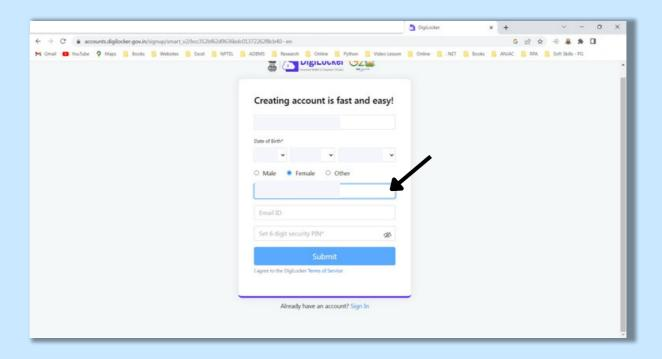
4. GIVE YOUR DATE OF BIRTH



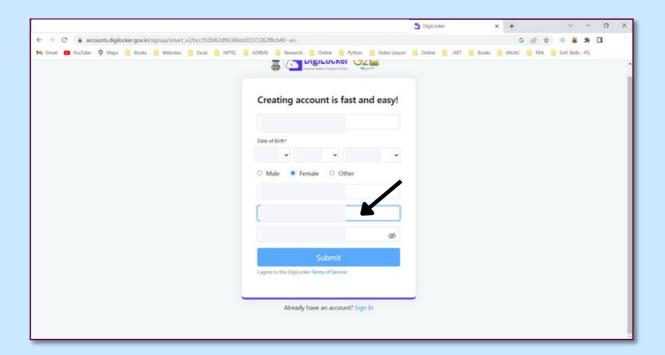
5. SELECT YOUR GENDER



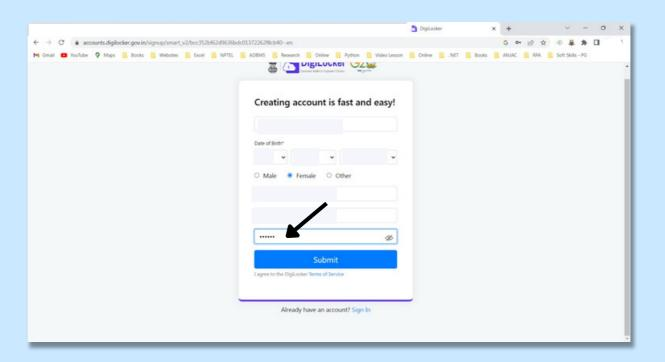
6. ENTER YOUR MOBILE NUMBER LINKED WITH AADHAR



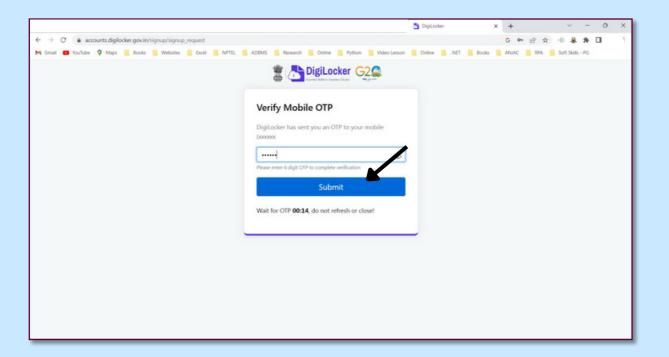
7. ENTER YOUR PERSONAL MAIL ID



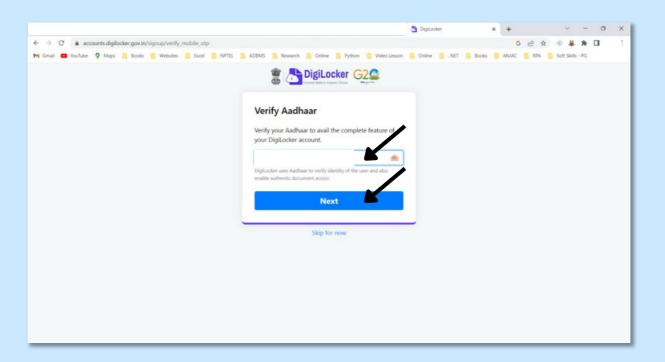
- 8. ENTER 6 DIGITS PIN
- 9. CLICK SUBMIT



- 10. Enter OTP received in your Registered Mobile Number sent by
- ¹¹. DigiLocker Click Submit

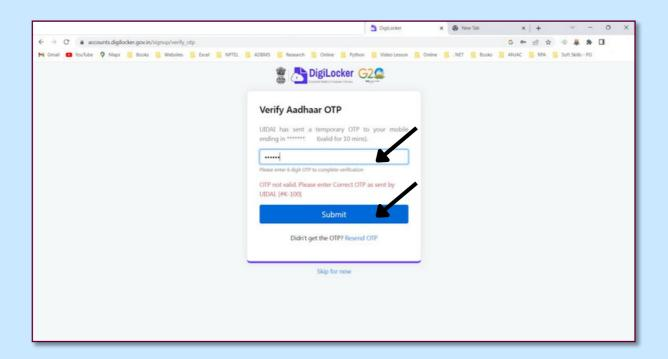


- 12. Enter Your Aadhar Number
- 13. Click Next

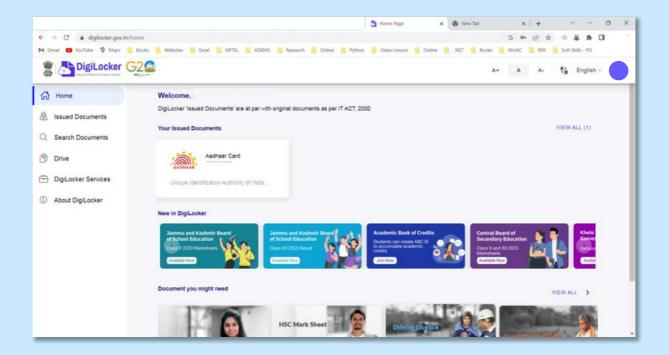


14. Enter OTP

15. CLICK SUBMIT

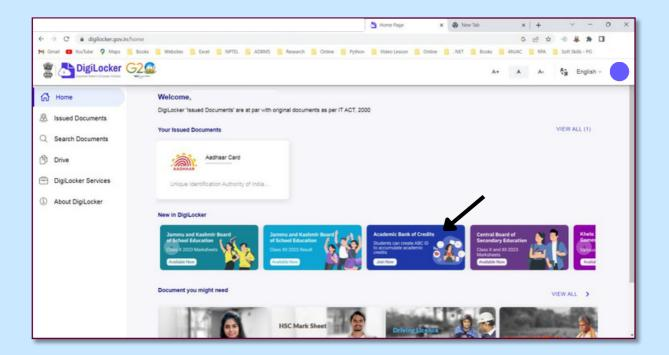


16. YOUR DIGILOCKER SCREEN LOOKS LIKE THIS

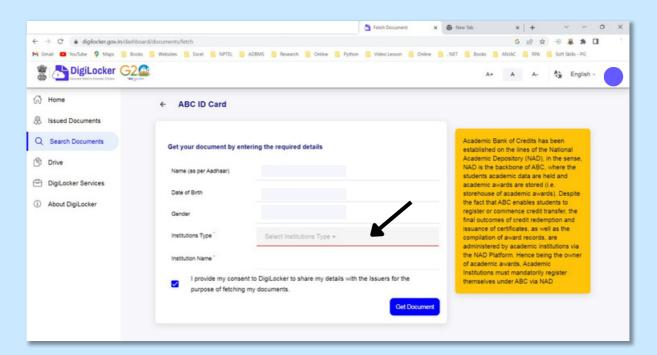


17. To generate (Academic Bank of Credits) ABC ID

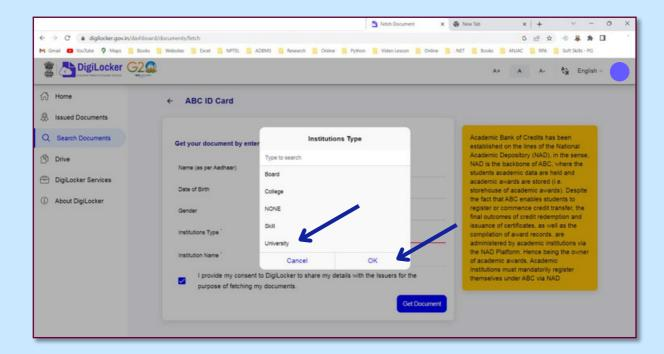
18. Click Academic Bank of Credits



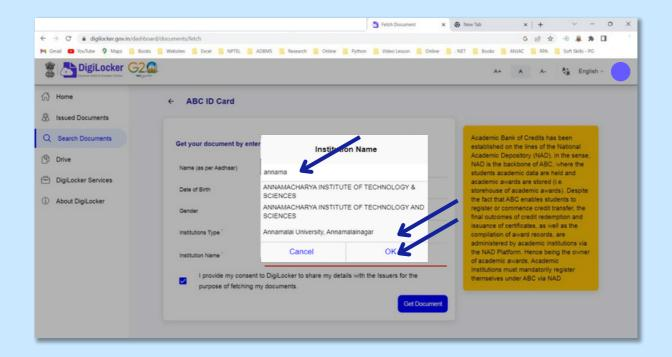
19. Select Institution Type

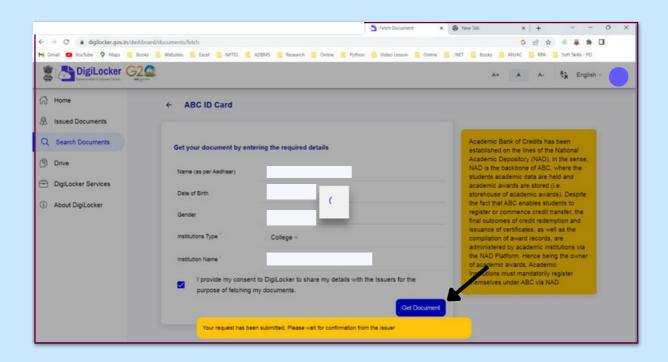


20. Select College, Click OK

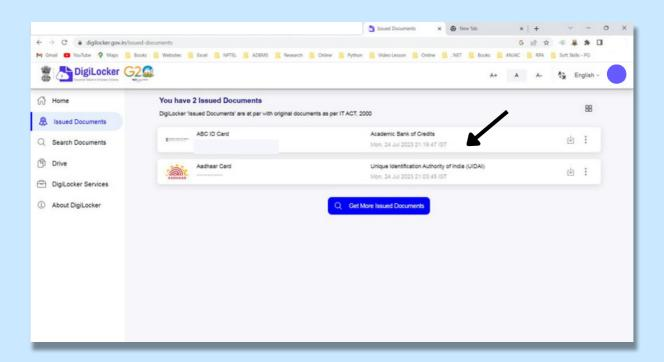


- 21. SELECT INSTITUTION NAME BY TYPING THE
- 22. SELECT OUR COLLEGE NAME, CLICK OK, CLICK GET DOCUMENT

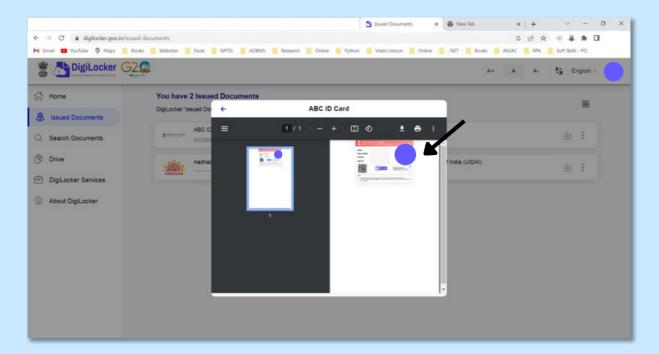




23. ABC ID CARD IS GENERATED FOR YOU



24. CLICK ABC ID CARD FOR DOWNLOADING



25. DOWNLOAD, SAVE AND SHARE ABC ID WITH YOUR STAFF